



INVESTOR DAY 2024

Towards Profitable and Resilient Growth

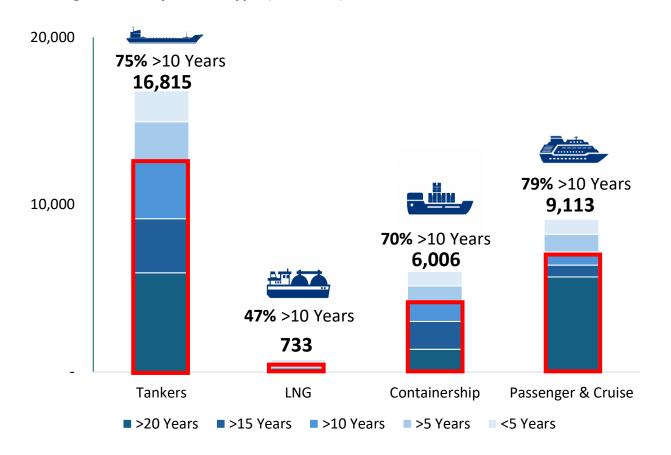
15 March 2024



LARGE ATTRACTIVE R&U MARKET RESILIENT AGAINST O&G CYCLES

Growing global demand across segments, including higher-value upgrades & turnkey energy efficiency retrofits

Fleet Age Profile by Vessel Type (# vessels)



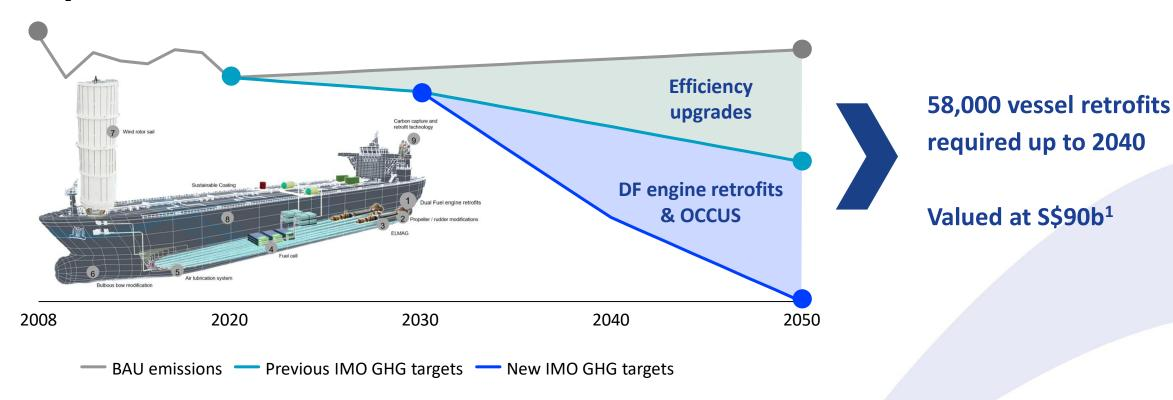
Market size of S\$20-30b p.a.

- Mandatory drydocking repairs
- Upgrade services for >60% of fleet aged >10 years

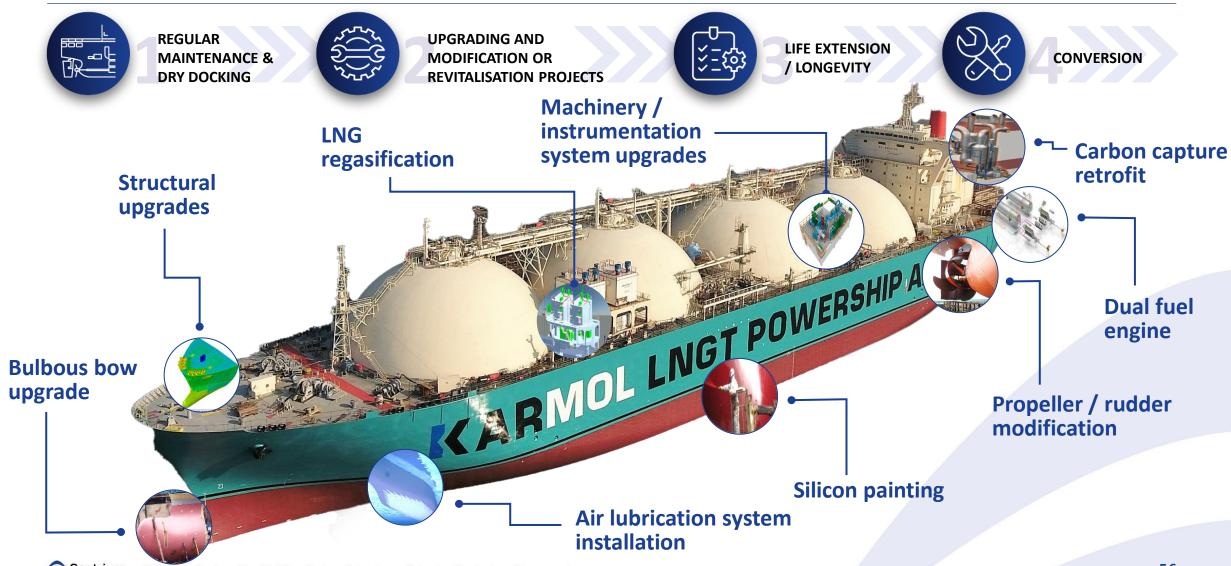
DECARBONISATION TRENDS DRIVING SIGNIFICANT MARKET OPPORTUNITIES

MEPC80 decarbonisation targets driving demand for retrofits to improve fuel efficiency & reduce emissions

GHG Emissions (tCO₂e)



PROVIDER OF CHOICE FOR A COMPREHENSIVE SUITE OF SOLUTIONS





MARKET LEADER IN REPAIRS & UPGRADES

World leader in LNGC repairs

935 delivered since 1979

Pioneer in FSRU/FSU conversions

20 delivered since 2007

Asia's leader in cruise repairs

377 delivered since 1978

Regional navy MRO strategic partner

384 vessels repaired since 1983

26 Alliances & long-term strategic partnerships















































OUR COMPETITIVE ADVANTAGES



Deep partnerships within the ecosystem of strategic alliances, OEMs and network of exclusive agencies



Leading, reputable repair hub with proven track record of high quality, on-time deliveries



Capable execution model with facilities strategically located along major shipping lanes



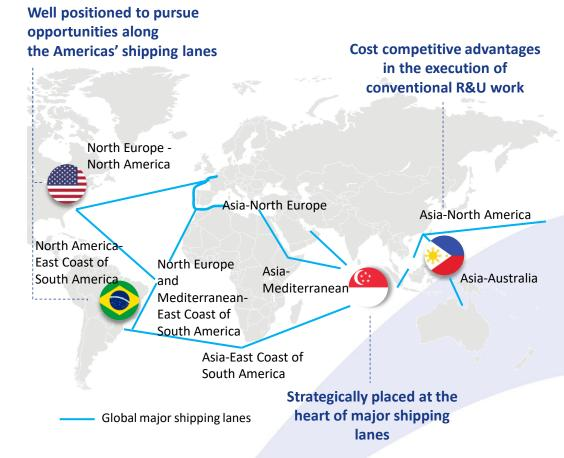
Expert in high-value markets for gas and offshore products











GROW BASELOAD OF HIGH-VALUE WORK

SCALE REPAIRS & UPGRADES FRANCHISE GLOBALLY ALONG MAJOR SHIPPING LANES

PURSUE HIGHER VALUE PROJECTS IN SELECT KEY **MARKETS**

CAPTURE MARITIME DECARBONISATION OPPORTUNITIES



DISCLAIMER

The material in this Presentation has been prepared by Seatrium Limited and contains general background information about the Company's activities as at the date of this Presentation. No representation, warranty, or undertaking, express or implied, is made as to, and no reliance should be placed on, the fairness, accuracy, completeness or correctness of the information or the opinions contained herein.

The Presentation may contain forward-looking statements. These statements are not statements of historical fact and reflect the Company's intent, belief, or current expectations with respect to its future businesses and operations. Forward-looking statements are not guarantees of future performances and actual results may differ materially from those made in or suggested by the forward-looking statements contained in this Presentation. In addition, even if the performances and results are consistent with the forward-looking statements contained in this Presentation, those results or developments may not be indicative of performances and results in subsequent periods.

Readers are cautioned not to place undue reliance on these forward-looking statements. The Company does not represent or warrant that their actual future performance and results will be as contained in the Presentation. Further, the Company disclaims any responsibility, and undertakes no obligation to update or revise any forward-looking statements contained in this Presentation to reflect any change in their expectations with respect to such statements or information after the date of this Presentation to reflect any change in events, conditions, or circumstances on which the Company based any such statements. Factors that could cause the change in the statements or information include but not limited to wars, supply chain disruptions, climate change, general industry and economic conditions, interest rate trends, exchange rate movement, cost of capital and capital availability, competition, regulatory, governmental and public policy changes.

